StepArray

StepArray column loudspeakers ensure perfect speech intelligibility and optimal acoustic comfort, even in noisy and reverberant venues. They are based on the DGRC (Digital & Geometric Radiation Control) principle patented by Active Audio

Compared with a classic sound system in which each loudspeaker is controlled independently, the DGRC makes it possible to decrease the number of channels to be controlled, thereby enhancing cost effectiveness.

It is possible to place the electronics outside the columns, which has the following key advantages:

- security: electronics can be placed in a secure room, with uninterruptible power supply (UPS)
- sharing of electronic between multiple columns
- easier installation and maintenance

StepArray column loudspeakers are driven by NUT processor and a multichannel amplifier such as MPA 6150 power amplifier. The NUT audio DSP can drive StepArray columns while also providing all the functions needed for public address systems: Automix, AGC, equalization, filtering, mixing, remote control, Speech Conformer.

In room acoustics, when column loudspeakers are highly directional, it is necessary to have several sizes of columns to fit all kind of venues.

The StepArray range offers a wide variety of listening area sizes and inclination to suit all situation

Dedicated to step-seated audience, the SA180S model delivers up to 97dB SPL with a nominal range of 36m.

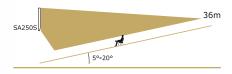


SA250S

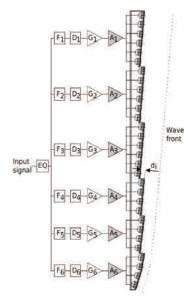
DGRC Multi channel Steerable Column Loudspeaker

Max SPL: 97dB at 20m
Bandwidth: 110Hz-19kHz
Continous power: 300W
IP54
Paintable
5 years warranty

For tilted audience plane

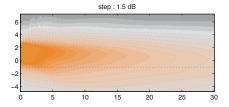


DGRC principle



StepArray columns implement the DGRC line-array principle (Digital and Geometric Radiation control) which is a synthesis of geometric and electronic arrays patented by Active audio.

The key idea is to split the desired wave-front into sections and move them back on a vertical line, much like what is done in the Fresnel lenses used in optics. Then electronic delays are used to compensate sound propagation delay between the sections. It was shown in DGRC array that with this delay setting there is no diffraction at the edge of the saw-tooth shape. As a result of this principle, the number of DSP and amplification channels is independent of the number of loudspeakers, so that a dramatically reduced number of channels is achieved.



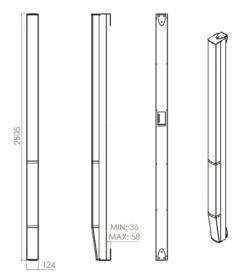
Step Array SA250S vertical directivity: sound level for the speech octaves (500Hz-1kHz-2kHz) in the vertical median plane.

SA250S

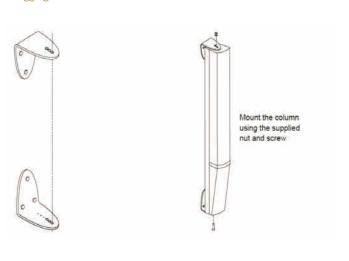
Technical Specifications

Mechanical drawing

Front views



Rigging



Technicals Specifications

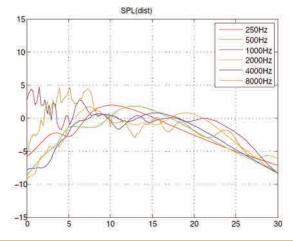
Acoustical data

Range +/- 3dB	28 m
Range +/- 5dB	36 m
Max SPL	97dB at 20m
Angle of audience	>5°
Frequency bandwidth (-10 dB)	110Hz-19kHz
Horizontal opening angle (1 kHz)	180°
Loudspeaker	30 x3"

Mechanical data

Net weight	24 kg
Shipping weight	29 kg
Height	2505 mm
Width	124 mm
Depth	159 mm
Standard colors	White RAL 9016
	Black RAL 9005

Sound level by octave in the axis of the listening plane in front of the column with respect to the distance from the column



Electrical data

Input	12 Pins euroblock
Impedance	3 channels 8Ω 3 channel 5Ω
Cabling lenght	<300m with 7x1,5mm² cable
	<500m with 7x2,5mm² cable

Tunning and expoitation

Software supplied	NUT software
Modeling	EASE and CATT Active Audio prediction software www.activeaudio.fr
Nominal mounting height	4,2 m

Frequency response

StepArray frequency response. Average from 5 to 20m for a column at 2.55m height and an audience area tilted by 12° . In red: with bass high-pass on position «100Hz»,

In blue: with bass high-pass on position «200Hz»

